

Results of the Survey for Merseyside Fire and Rescue

Data tables showing results for Assets / ICT / Finance by Staff Grouping

(Results for individual cohorts within Staff Grouping are shown only if there were enough respondents [10] within that cohort to meet the minimum requirement for publication of data)

Total respondents: 24

Produced by People Insight in July 2014



Tel: 0870 742 4810

Email: enquiry@peopleinsight.co.uk
Website: www.peopleinsight.co.uk

Key to the information displayed in this report

Symbols:

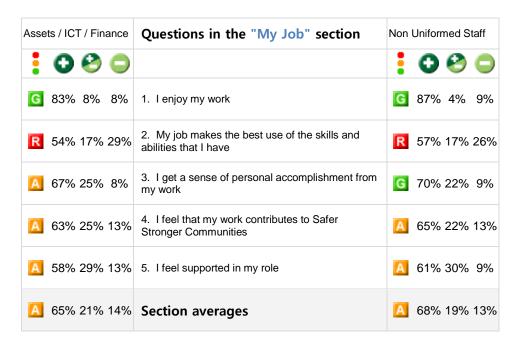
- indicates what percentage of the total answers for this question were positive
- indicates what percentage of the total answers for this question were neutral
- indicates what percentage of the total answers for this question were negative

A traffic light system is used to indicate:

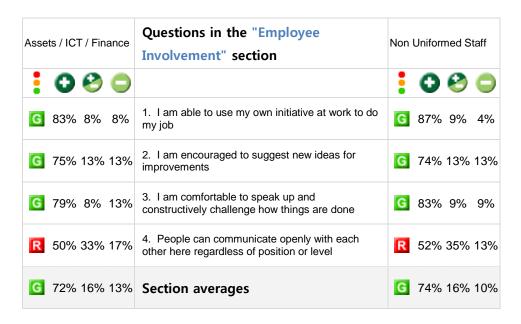
- G areas of strength
- A areas for development
- R areas of weakness
- where we are unable to comment due to lack of data or to maintain confidentiality of respondents



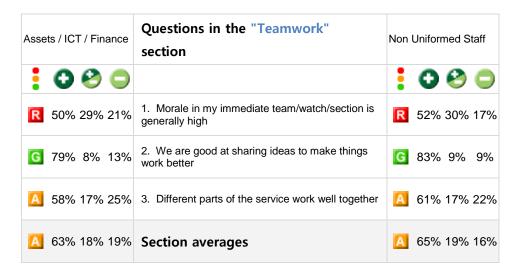
Assets / ICT / Finance	Questions in the "Goal Clarity" section		Uniformed Staff		
• ⊙ ⊙			0	8	
G 92% 8% 0%	I understand the priorities or Missions & Aims of MFRA	G	91%	9%	0%
G 96% 4% 0%	2. I am clear about what I am expected to achieve in my job	G	96%	4%	0%
G 96% 4% 0%	3. I understand how the work I do helps MFRA to achieve its missions & aims	G	96%	4%	0%
A 63% 29% 8%	Senior managers provide a clear vision of the overall direction of MFRA	Α	61%	30%	9%
G 86% 11% 2%	Section averages	G	86%	12%	2%



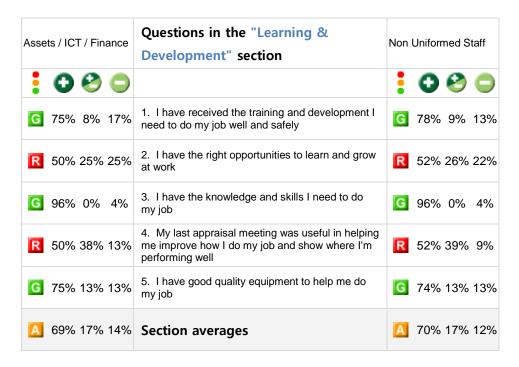




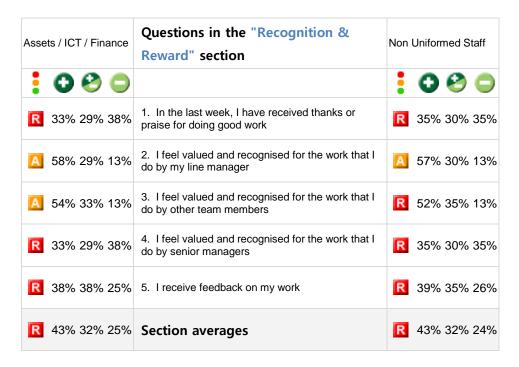




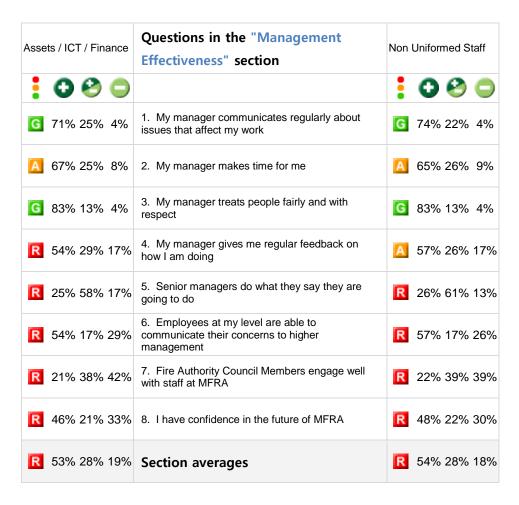




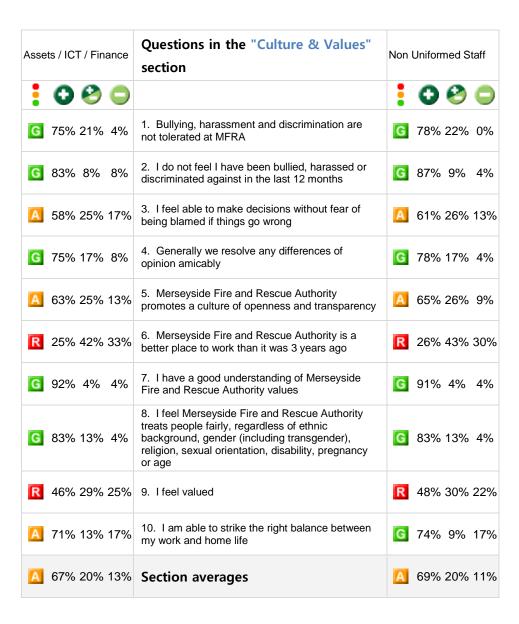




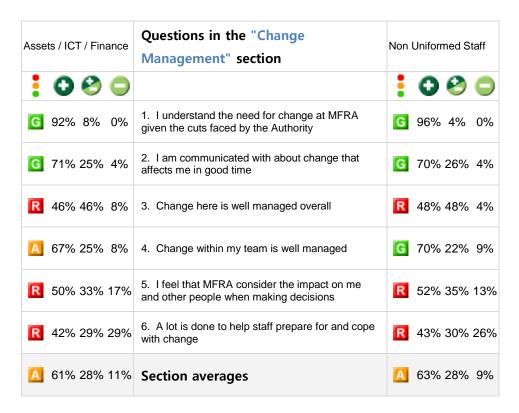




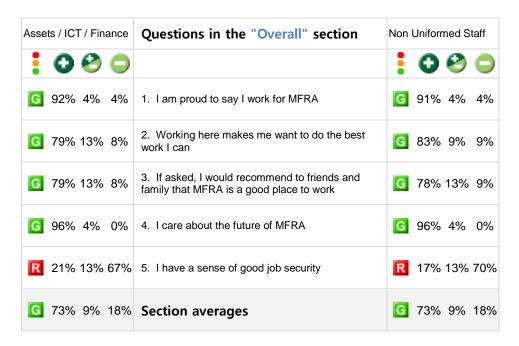
















Breakdown of respondents for Merseyside Fire and Rescue: Function/Dept [Assets / ICT / Finance]

Staff Grouping	Total
Uniformed Staff	1
Non Uniformed Staff	23
Control Staff	0
Total	24